IIMB WORKING PAPER NO.2009-09-292

Sequential Grid Computing: Models and Computational Experiments

Sam Ransbotham Carroll School of Management, Boston College, Chestnut Hill, MA 02467, USA, sam.ransbotham@bc.edu

Ishwar Murthy Indian Institute of Management, Bangalore, Bannerghatta Road, Bangalore 560076, INDIA, ishwar@iimb.ernet.in

Sabyasachi Mitra College of Management, Georgia Institute of Technology, Atlanta, GA 30332, USA, saby.mitra@mgt.gatech.edu

Sridhar Narasimhan College of Management, Georgia Institute of Technology, Atlanta, GA 30332, USA, sri.narasimhan@mgt.gatech.edu

Sequential Grid Computing: Models and Computational Experiments

Sam Ransbotham

Carroll School of Management, Boston College, Chestnut Hill, MA 02467, USA, sam.ransbotham@bc.edu

Ishwar Murthy

Indian Institute of Management, Bangalore, Bannerghatta Road, Bangalore 560076, INDIA, ishwar@iimb.ernet.in

Sabyasachi Mitra

College of Management, Georgia Institute of Technology, Atlanta, GA 30332, USA, saby.mitra@mgt.gatech.edu

Sridhar Narasimhan

College of Management, Georgia Institute of Technology, Atlanta, GA 30332, USA, sri.narasimhan@mgt.gatech.edu

Through recent technical advances, multiple resources can be connected to provide a computing grid for processing computationally intensive applications. In this paper, we build on an approach termed sequential grid computing that takes advantage of idle processing power, by routing jobs that require lengthy processing through a sequence of processors. We present two models that solve the static and dynamic versions of the sequential grid scheduling problem for a single job. In both static and dynamic versions, the model maximizes a reward function tied to the probability of completion within service level agreement parameters. In the dynamic version, the static model is modified to accommodate real-time deviations from the plan. We then extend the static model to accommodate multiple jobs. Extensive computational experiments highlight situations where (a) the models provide improvements over scheduling the job on a single processor, and b) the factors that affect the quality of solutions obtained.

Key words: grid computing; stochastic shortest path; dynamic programming

1. Introduction

Advances in technology have made it possible to connect numerous disparate systems to create a virtual grid of computing resources that can be exploited to solve computationally intensive problems (Rosenberg 2004). Known by various related terms such as grid computing, utility computing and web-based computing, the concept has received significant attention recently in the academic and practitioner literature (Bhargava and Sundaresan 2004; Meliksetian et al. 2004; Shalf and Bethel 2003; Stockinger 2006). The last few years have also witnessed the growth of computationally demanding applications, particularly in the scientific (Korpela et al. 2001), biological (Deonier et al. 2005; Ellisman et al. 2004) and business (Krass 2003) fields that are impractical to perform on a single resource. Grid computing has emerged as a cost-effective method for providing an infrastructure for such computationally intensive applications, and several vendors (e.g. IBM, Sun and HP) are developing technology to enable a grid computing environment (Chang et al. 2004; Eilam et al. 2004).

Grid computing is largely viewed in the literature as a mechanism for implementing *parallel computing*. In parallel computing, an application is written to execute concurrently by dividing large computations into numerous smaller calculations that are executed in parallel on multiple machines. By enabling multiple machines to work on the application in parallel, the total time taken for completion can be reduced significantly. The topics addressed in the literature on parallel grid computing include grid architectures (Meliksetian et al. 2004), distributed data management (Venugopal et al. 2006), distributed processing for biological and visualization applications (Hansen and Johnson 2003), reliability of grid architectures (Levitin et al. 2006), task scheduling in a grid environment (Kaya and Aykanat 2006; Rosenberg 2004), and market design for grid computing (Bapna et al. 2006; Bapna et al. 2008).

Unfortunately, widespread diffusion of parallel computing is not without impediments. In particular, the development of software that can take advantage of grid resources is difficult. As noted by Donald and Martonosi (2006, pp. 14), "writing parallel programs is much more difficult and costly than sequential programming..." Further, complexities such as synchronization of

access to resources and inter-process communications in single machine environments are exacerbated in the context of grid computing. According to Boeres and Rebello (2004, pp. 426), "if writing efficient programs for stable, dedicated parallel machines is difficult, for the grid the problem is even harder. This factor alone is sufficient to inhibit the wide acceptance of grid computing." In addition, even when parallel programs are feasible, the cost of program conversions can be prohibitive (Donald and Martonosi 2006).

In this research, we explore another dimension of grid computing which avoids some of the grid implementation obstacles described above, increases utilization of a grid infrastructure, but has received limited attention in the research literature. In addition to parallel processing, completion time for computationally intensive applications can be reduced by having machines work on an application *sequentially* over time. It is typical, particularly in a corporate setting, for different computing resources to have utilization rates that vary dramatically over time—machine utilization will experience peak periods as well as lean periods that may not be concurrent for all machines. This is particularly true for grid networks that are geographically dispersed or which are assigned to different functions within an organization. Even when machines are co-located in a centralized data center, such as for a vendor providing on-demand computing resources to a large number of clients, utilization rates of machines allotted to each client will vary based on client usage characteristics. In such a situation, a large background application can be routed sequentially through several machines on the grid, thereby taking advantage of their lean periods, to reduce overall job completion time.

Our research builds on this concept of *sequential grid computing* (Berten et al. 2006; Buyya et al. 2002; Sonmez 2007; Yu and Buyya 2006). At first glance, sequential grid computing offers three primary advantages. First, unlike parallel grid computing, it is not necessary to rewrite applications to take advantage of parallel processing—a major implementation bottleneck. In contrast, sequential grid computing requires an interface mechanism that allows for the software to be processed by different machines at different times. Second, relatively simple grid architectures can accomplish the mechanics involved in implementing the concept in practice.

Once it is estimated where each task will be executed, the relevant software can be sent in advance to those locations. As each task is completed, its intermediate state is sent to the location where the next task is executed. Even in environments where the computing resource availability is stochastic, one can predict the likely future task assignments and send only the pertinent software modules to those locations. Third, sequential operations are recognized as one of the necessary fundamental building blocks of modern systems (e.g. van der Aalst and Kumar 2003). Thus, for applications specifically designed for parallel computing, sequential grid algorithms can still augment the performance of application segments for which parallel algorithms are not possible. Therefore, our perspective on sequential grid computing is that it is not an alternative to parallel grid computing, but another mechanism to accrue additional benefits.

In this paper, we develop two models and attendant solution procedures for the sequential grid computing environment that optimally routes a single application or job based on the stochastic availability of idle resources at each time period at each processor. The first model is a static model, which determines at the start of processing, which machine will process the application in each time period. The second is a dynamic model, which provides a policy for allocating the job to a machine in each time period based on the current status of the job. Both models are benchmarked against a single machine assignment in which the entire job is processed by just one machine. The static model is computationally efficient, simple to implement, and requires little overhead information; the dynamic model is computationally demanding, requires more overhead information, but may provide superior solutions. Based on the static model, we also present a heuristic for scheduling multiple jobs on the grid.

This research makes two main contributions to the emerging literature on grid computing in the information systems area. First, while most optimal task scheduling algorithms have focused on parallel grid computing, we address the optimal scheduling problem in the sequential grid computing environment. Second, through extensive computational experiments, we characterize the conditions under which sequential grid computing provides benefits over using a single machine to process the job, and we identify the conditions under which the dynamic model

provides superior schedules compared to the static model. These computational experiments provide a proof-of-concept for our sequential grid computing scheduling models and yield insights into when the benefits associated with it are most pronounced.

The rest of the paper is organized as follows. In the next section (Section 2), we describe the sequential grid computing environment and the task assignment problem in detail. In Section 3, we focus on scheduling a single job and define static and dynamic models along with their respective solution procedures. In Section 4, we extend the static model to incorporate the scheduling of multiple jobs simultaneously on the grid. In Sections 5 and 6, we illustrate the effectiveness of the static and dynamic models using computational experiments with thousands of randomly generated problems that vary in complexity and requirements. Section 7 discusses our computational results and section 8 concludes the paper.

2. Sequential Grid Computing Environment

Following the common architectures of grid computing (e.g. Joseph et al. 2004; Meliksetian et al. 2004), we consider a centralized, software-based grid manager. The grid manager sells idle computing resources to one or more buyers who each have one or more computing jobs. Each such job k has an expected resource requirement of U_k CPU units and a deadline of D_k time units from the submission time. Similar to recent economic models for grid computing (Bapna et al. 2006; Bapna et al. 2008; Sonmez 2007), we map the probability of job completion into economic terms. The price (or reward) for completing a job k of size U_k within deadline D_k is labeled R_k . If the job k is not completed within the deadline, the grid manager incurs a penalty cost C_k as part of a service level agreement (SLA).

Before accepting the job, the grid manager must first estimate the probability of completing the job. This requires estimating the resources available (expressed in CPU cycles) on each machine on the grid. However, estimations of available resources vary not only by machine, but also by time. To incorporate variation of resource availability by time, we partition the time horizon D_k into T_k distinct time periods (see Bapna et al. 2008 for similar discrete treatment of time). The number of distinct time periods should be selected after considering the tradeoff between accuracy and computational efficiency. Smaller time buckets allow the scheduling algorithms to incorporate idle CPU time estimates at a lower level of granularity, but increase computational effort. Since idle CPU times in each time bucket is an estimate, the duration of a time bucket should reflect the periodicity of such estimates. If it is only possible to estimate idle CPU times hourly, there is no benefit obtained from time buckets that are less in duration.

Processors in a grid typically handle a large number of internal (non-grid) tasks for which the CPU requirements are small. Further, the actual CPU required by these tasks, as well the number that would arrive in a given time period is uncertain. Assuming that these tasks arrive independently, then due to the Central Limit Theorem (Andersen and Dobric 1987) it follows that the CPU cycles utilized on a machine in a given time period follows a normal distribution. Since the total CPU cycles available in any time period is fixed, the idle CPU cycles available on a processor after processing all the non-grid tasks would also follow a normal distribution. Thus, we assume that in time period t on processor l, the idle CPU units available (c_{lt}) follows a normal distribution with a mean μ_{lt} and a variance v_{lt} , and is estimated by the grid manager from historical data.

The grid manager has at her disposal a set of M processors (|M| = m) for executing a job krequiring U_k CPU units with a deadline of D_k . Given the stochastic nature of resource availability, the grid job may not be completed within the deadline. The grid manager assigns a job to processors in each time period to maximize the Expected Net Reward (ENR). If for some schedule s_k , the probability of meeting the deadline is $\wp(s_k)$, then

$$ENR_{k} = [\wp(s_{k}) * R_{k} - (1 - \wp(s_{k})) * C_{k}].$$
(1)

For a single job, maximizing (1) is the equivalent of maximizing $\wp(s_k)$. When the grid manager must schedule multiple jobs, we assume that the time horizon is divided into similar time buckets, but the job deadlines (D_k) may differ. The ENR for multiple jobs is computed as:

ENR =
$$\sum_{k=1}^{K} [\wp(s_k)^* R_k - (1 - \wp(s_k))^* C_k].$$
 (2)

However, since the schedules are not independent, we cannot maximize (2) by independently maximizing $\wp(s_k)$ for each job.

2.1. Related Literature

There is a large body of research in the operations management and operations research areas on stochastic shop-floor scheduling problems that are relevant to the sequential grid models described here (Allahverdi and Mittenthal 1995; Baker and Scudder 1990; Balut 1973; Kise and Ibaraki 1983; Pinedo and Ross 1980). The basic problem studied in this literature is that of scheduling a number of jobs on multiple machines with stochastic processing times and failure probabilities, so as to optimize a variety of performance measures such as number of tardy jobs (Balut 1973; Kise and Ibaraki 1983), earliness and tardiness penalties (Baker and Scudder 1990; Cai and Zhou 1999), total job time and make-span (Allahverdi and Mittenthal 1995), and the number of successful jobs when machines are unreliable (Herbon et al. 2005; Pinedo and Ross 1980). While a review of this literature is beyond the scope of this paper, there are two unique characteristics of the sequential grid computing environment studied here. First, unlike the stochastic shop-floor scheduling literature, we consider a single large job that is routed from one processor to another utilizing unused CPU cycles until the job is completed. Since processors on a grid may be geographically dispersed, or may serve different clients of a grid provider, their peak utilization do not occur concurrently. Thus, it makes sense to route a single job through multiple processors to take advantage of unused CPU cycles, a situation that does not have an equivalent in the stochastic shop-floor scheduling literature. Second, we focus on optimizing completion probabilities within a specified time period. We are unaware of existing research in

the scheduling literature that has modeled both of these dimensions of relevance to the sequential grid computing environment.

2.2. Network Representation

We initially focus on the case where the grid manager is examining the request for a single job that needs to be processed on the grid, and we later extend the analysis to multiple jobs. For simplicity of presentation, we drop the subscript k that denotes a job from the discussion here. The problem can be represented on an acyclic directed network G(N, A). As shown in Figure, the node set N is arranged into rows and columns. The rows are labeled from 0 to T+1. Rows 0 and T+1 consist of singleton nodes, with the former representing the source node (start of processing), and the latter representing the terminal node n (end of processing). Nodes belonging to rows 1 through T are arranged into m columns, with each column associated with a processor. Thus, a node at the intersection of row t and column i ($1 \le i \le m$, $1 \le t \le T$) represents processor i in time period t. Hence, the node set N consists of mT+2 nodes, numbered as shown.

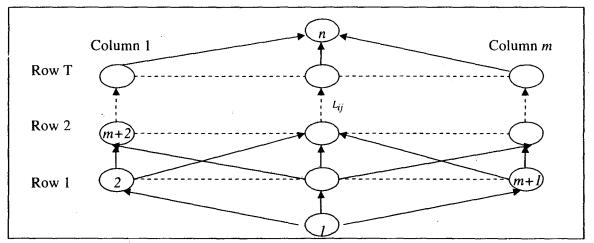


Figure 1: Network Representation of the Sequential Grid

The arc set A includes *continuation* arcs and *transfer* arcs. First, there is an arc from source node 1 to every node in row 1. Similarly, there is an arc from each node in row t to every node

in row t+1, where t = 1, ..., T. Finally, an arc $(i, j) \in A$ with j lying at the intersection of column l and row t (t = 1,...,T and l = 1,...,m) represent the action of assigning the job to processor l in time period t. The length of each such arc (L_{ij}) represents the stochastic availability of CPU units from processor l in time period t. A complete path from node 1 to node n represents a schedule.

Let *p* denote a complete path, and *P* the collection of all such paths *p* in *G*(*N*, *A*). We define an arc (*i*, *j*) to be a *continuation* arc if the processors corresponding to nodes *i* and *j* in *G*(*N*, *A*) are the same, and a *transfer* arc if the processors corresponding to *i* and *j* in *G*(*N*, *A*) are different. If (*i*, *j*) is a *continuation* arc with node *j* being associated with row (time period) *t* and column (processor) *l*, then its length L_{ij} corresponds to c_{lt} . defined earlier, and follows a normal distribution with a mean μ_{lt} . and a variance ν_{lt} . Also, if (*i*, *j*) is a *transfer* arc, then there is a transfer cost $f_{l_1 l_2}$. We express the transfer cost in terms of processing cycles since processing time is lost due to the transfer of the job from l_1 to l_2 . Hence, for such arcs, the length L_{ij} has a mean of ($\mu_{lt} - f_{l_1 l_2}$) and a variance ν_{lt} .

It is important to note that while a job could potentially be transferred to another processor at any time by communicating its intermediate state (variable values, registers, temporary files etc.), such transfers are significantly easier at key transition points (e.g. at the end of a module). Clearly, such transition points may not coincide with time buckets since processing times are stochastic. However, if software programs are written in a modular fashion (a common software engineering practice), the grid manager will need to wait a short time at the end of a time bucket for the module to complete before transitioning the job. Thus, deviations from the schedule will be small, and our algorithms will provide computationally efficient approximations.

3. Sequential Grid Models For a Single Job

3.1. Problem Formulation

We now construct two models to help the grid manager schedule a single job on the grid. We then describe solution procedures for optimally solving these two models. The first is a *static* model that generates a static schedule (a list of T processors, one for each time period, to which the job is assigned). This schedule is sent with the job so that it can be routed by each processor at the end of each time period. Thus, the overhead information that needs to be transmitted with the job to implement the static model is minimal. The second is a *dynamic* model, the output of which is not a predetermined schedule, but rather an optimal policy. Let u_t represent the cumulative CPU units obtained by the job thus far in time period t. The optimal policy specifies for each node in G(N, A) and for each possible value of u_t at that node $(1 \le u_t \le U)$, the next processor that the job is assigned to in period t+1. Clearly, to implement the dynamic model, significantly more control information needs to be transmitted with the job. In addition, the computational requirements of the dynamic model are several orders of magnitude higher.

3.2. The Static Model for Single Job Assignment

In the discussion for scheduling a single job, we drop the subscript k (denoting the job) for simplicity of presentation. Let L_p denote the length of a path p in G(N,A); i.e.,

$$L_p = \sum_{(i,j)\in p} L_{ij}.$$
(3)

We maximize Expected Net Reward (ENR) for which it suffices to maximize the probability of completion within the deadline. Accordingly, the *static* model, denoted as **PS-1**, indicating the scheduling of a single job, can now be stated as selecting a path in G(N,A) that maximizes the probability of completion:

(**PS-1**) Maximize { $\wp(L_p \ge U) \mid p \in P$ }, where \wp denotes probability. (4)

In **PS-1**, since each path $p \in P$ comprises of arcs whose lengths are independent, normally distributed random variables, the path length L_p is also normally distributed with a mean μ_p and a variance v_p , where $\mu_p = \sum_{(i, j) \in P} \mu_{ij}$ and $v_p = \sum_{(i, j) \in P} v_{ij}$. Since $\wp(L_p \ge U)$ in (4) is monotonic in the reduced Gaussian, $g(\mu_p, v_p) = (\mu_p - U)/\sqrt{v_p}$, **PS-1** is reduced to the

monotonic in the reduced Gaussian, $g(\mu_p, \nu_p) = (\mu_p - U)/\sqrt{\nu_p}$, **PS-1** is reduced to the deterministic equivalent of maximizing $g(\mu_p, \nu_p)$ over the set *P*.

To evaluate the computational complexity of **PS-1**, we consider the decision version of **PS-1**: Does there exist a path $p \in P$ such that $g(\mu_p, v_p) \ge L$? For the special case when L = 0, we simply solve the longest path problem on this acyclic graph with the arc length μ_{ij} for each $(i, j) \in A$. If the path length is greater than or equal to U, then the answer is yes, otherwise it is no. When L>0 and the maximum mean path has a length that exceeds U, Nikolova et al. (2006) provide an exact algorithm whose computational complexity is $O(n^{\Theta(Log(n))})$. Thus, whether a true polynomial bounded algorithm exists for such instances is an open question. If L<0 and the maximum mean path length less than U, the decision version of **PS-1** is indeed NP-Complete.

3.2.1 Best Single Processor Assignment Algorithm

First, we describe an easy algorithm that we refer to in the computational experiments as the best single processor assignment (PA-1 below). If the path p is restricted to the use of continuation arcs alone, then determining the optimal path becomes easy. This is the case when the job is assigned to the same machine over all time periods. Let $P' \subset P$ denote the subset of paths that consists of continuation arcs alone. Note that since |P'| = m, PA-1 can be solved quickly through enumeration.

(PA-1) Maximize {
$$\wp(L_p \ge U) \mid p \in P'$$
 }. (5)

3.2.2 Characteristics of the Reduced Gaussian

The solution method presented here for **PS-1** is a modification of the stochastic shortest path algorithm (Murthy and Sarkar 1998) to suit the special structure of **PS-1**. The following lemmas

present some results about the nature of the function $g(\mu_p, v_p)$ that will be used in our algorithm to solve **PS-1**. Some of these results are straightforward, while others are based on results that have appeared earlier in the literature, most notably in Henig (1990). For that reason, we state the lemmas here without proof.

LEMMA 1: Consider two paths p1, $p2 \in P$, such that i) $\mu_{p1} \ge U$ and ii) $\mu_{p2} < U$. Then, $g(\mu_{p1}, v_{p1}) > g(\mu_{p2}, v_{p2})$ for any $v_{p1}, v_{p2} > 0$.

The significance of this result is that if there exists a path $p \in P$ whose $\mu_p \ge U$, then all paths \hat{p} whose mean length $\mu_{\hat{p}} < U$ can be ignored. The existence question can be answered efficiently by solving a single longest path problem (not stochastic) on G(N,A), using μ_{ij} as arc lengths for each $(i, j) \in A$. If the answer to the existence question is positive (**Case 1**), then we restrict our attention to only those paths $p \in P$ whose $\mu_p \ge U$. If the answer is negative (**Case 2**),

then we know that $\mu_p < U$ for all $p \in P$. Thus, **PS-1** is partitioned into two dichotomous cases.

LEMMA 2: The function g is increasing in μ and decreasing in ν for all $\mu > U$ and $\nu > 0$ (Case 1), while increasing in μ and increasing in ν for all $\mu \leq U$ and $\nu > 0$ (Case 2).

LEMMA 3: The function g is quasi-convex in μ and v for all $\mu > U$ and v > 0 (Case 1), and quasiconcave in μ and v for all $\mu \leq U$ and v > 0 (Case 2).

3.2.3 Pruning Rules

Based on the above results, the algorithmic approach we use recognizes and prunes as many sub-paths as possible that are not part of the optimal path. The algorithm incorporates two basic approaches to pruning non-optimal sub-paths based on the Lemmas: (a) *local preference relations (based on Lemma 2)*, and (b) *upper bound comparisons (based on Lemma 3)*. The pruning significantly improves the performance of the stochastic shortest path algorithm.

In pruning based on *local preference relations*, we use the two rules shown below based on the two cases identified above. Consider p1(j) and p2(j), denoting two sub-paths from node 1 (start node) to node j. The sub-path p1(j) dominates p2(j), if there is at least one feasible

extension of p1(j) to node *n* that is at least as good as all feasible extensions of p2(j) to node *n*. In such a case, the sub-path p2(j) can be discarded (pruned). The rules that determine the conditions when one sub-path dominates another are referred to as *local preference relations*. The following two pruning rules are based on Lemma 2 for Case 1 and Case 2, respectively. Rule 1 applies for Case 1 and Rule 2 applies for case 2.

RULE 1: The sub-path p1(j) dominates p2(j) if, (a) $\mu_{p1(j)} \ge \mu_{p2(j)}$, and (b) $v_{p1(j)} \le v_{p2(j)}$.

RULE 2: The sub-path pl(j) dominates p2(j) if, (a) $\mu_{pl(j)} \ge \mu_{p2(j)}$ and (b) $v_{pl(j)} \ge v_{p2(j)}$.

In pruning based on upper bound comparisons, the basic algorithmic approach is to compare the best extension of a newly created path $p^{new}(j)$ from node 1 to node j to a current best known feasible path p^{l} . If the best extension of $p^{new}(j)$ results in a path which is no better than p^{l} , then $p^{new}(j)$ can be discarded. Let p(j) denote a path from node j to node n (terminal node) whose mean and variance are denoted as μ_{j} and ν_{j} , respectively. The best extension of $p^{new}(j)$ can be obtained by solving the sub-problem:

(SPS-1) Maximize
$$[g(\overline{\mu}_i, \overline{\nu}_i)|p(j) \in P(j)],$$
 (6)

where $\overline{\mu}_j = \mu^{new}(j) + \mu_j$, $\overline{\nu}_j = \nu^{new}(j) + \nu_j$, and P(j) is the set of all feasible paths from j to node n (terminal node). Of course, **SPS-1** is as hard to solve as **PS-1**, and hence we consider suitable relaxations of **SPS-1** that utilize Lemma 3 to obtain an upper bound on the best extension of $p^{new}(j)$ by taking advantage of the quasi-convex (Case 1) and quasi-concave (Case 2) nature of g. This value is compared to a current best feasible path p^l , and pruned accordingly.

3.2.4 Algorithmic Approach for the Static Model

For simplicity of presentation, we omit the details of the algorithm used to solve **PS-1**. The approach is based on a well known labeling procedure (see Murthy and Sarkar (1998)) that uses the pruning rules described above. The procedure starts at node 1 and proceeds towards node n, processing nodes sequentially. At each node, the procedure stores all the *non-dominated* paths from node 1 to that node. The two pruning methods described in the previous section substantially improve the performance of the labeling procedure (Murthy and Sarkar 1998).

When node n is reached, the procedure picks the best path from the pruned set of non-dominated paths. If ρ^* is the corresponding optimal completion probability for the best path, the optimal ENR from the static model can be obtained from substituting ρ^* in (1).

3.3. The Dynamic Model for Single Job Assignment

The dynamic model is a stochastic control problem which is solved using dynamic programming. To frame this problem as a dynamic program, consider it as consisting of T stages. At each stage t, the job is in state s_t , defined by the tuple, $\{i, u_i\}$, where $i \in N$ is a node in G(N, A) and u_i is the cumulative amount of processing units obtained by the job thus far. Further, at stage t, imagine a random process $\omega_t \in W$ that generates the arc lengths c_{ij} randomly from their respective distributions for each (i, j) emanating out of node i. Traversing arc (i, j) corresponds to assigning the job on machine j from which the actual CPU time obtained is a random variable drawn from a normal distribution with a mean μ_{ij} and a variance v_{ij} , the realization of which is known only *after* the grid manager has taken a decision. The grid manager now has to choose a decision x_t from a feasible choice set, $X(s_t)$, i.e., $x_t \in X(s_t)$. Here, $X(s_t)$ constitutes the forward star f(i), the set of all arcs $(i,j) \in A$ that originate from i. Using a decision rule $h_t: S \times W \to X$, the grid manager takes the decision x_t , i.e., $x_t = h_t(s_t, \omega_t)$, which amounts to selecting an arc $(i, j) \in f(i)$. As a result, the job moves to a new state s_{t+1} in stage t+1.

The sequence of decision rules $\pi_T = [h0, h1, ..., hT]$, constitutes a policy. In simple terms, the policy will specify for each node $i \in N$ and for each value of $u_i \leq U$ (i.e. for each state s_t), the optimal decision x_t (which node in G(N,A) to move to in the next stage). As a practical matter, since U is relatively large, as an approximation u_i is assumed to take on discrete set of values (or states): 0, 1, ..., U. Let π denote the set of all feasible policies. Due to the finiteness of N, f(i) and U, the state space S and the decision set X are also finite. As a result, π is also finite. Let the value function $\Im(\pi_T)$ be ENR as defined in (1). The dynamic programming model is stated as:

(PD-1) Maximize {
$$\Im(\pi_T) \mid \pi_T \in \pi$$
}. (7)

To solve **PD-1** using dynamic programming, we frame the recursive Bellman equation (see Equation 8) in the following way. Suppose that the value function $F_t(i, u_i)$ denotes the optimal ENR from stage t onwards, given that as represented by the state s_i , the job is at node i having obtained u_i cumulative units of CPU thus far. Further, let $p_{ij}(k)$ denote the probability of obtaining k units of CPU from traversing arc (i, j), for $k = 0, ..., U-u_i$. Let the probability of obtaining more than $(U-u_i)$ CPU units from traversing arc (i, j) be $p_{ij}(U+)$. The recursive Bellman equation is:

$$F_{t}(i,u_{i}) = \max_{(i, j) \in f(i)} \left(\sum_{k=0}^{U-u_{i}} p_{ij}(k) * F_{t+1}(j,u_{i}+k) + p_{ij}(U+) * F_{t+1}(j,U) \right)$$
(8)

The term within the parenthesis in (8) is the expected value function in stage t+1 if the grid manager chooses to traverse link (i,j). The optimal value of $F_t(i, u_i)$ is obtained by choosing the link (i,j) that maximizes this expected value. The recursive equation is solved by working backwards from the last row T. The boundary conditions that apply for all nodes j in Row T is, $F_T(j, k) = -C$ (penalty for non-completion) for k = 0, ..., U-1 and $F_T(j, k) = R$ (reward for completion) for $k \ge U$. The solution to (7) corresponds to the value function, F_1 (Allahverdi and Mittenthal 1995). The computational effort required to solve **PD-1** using the recursive equation (8) is $O(n^2U^2)$. In summary, the dynamic model develops a policy that specifies for each node $i \in N$ and for each value of $u_i \le U$ (where u_i is the CPU units obtained thus far by the job), the machine where the job will be processed in the next time period. However, transmitting this policy to the distributed grid manager software at each location requires more control information to be attached and significantly greater computation time.

3.3.1 Comparing the Dynamic and Static Models

The optimal policy obtained from solving **PD-1** is superior to the optimal solution obtained from solving the static model (**PS-1**), since the dynamic model implicitly includes the static solution and therefore evolves a policy that is at least as good as the static solution. To illustrate, consider the simple graph shown in **Error! Reference source not found.** which illustrates the mean and variance, (μ_{ij} , v_{ij}), of the CPU obtained by traversing each arc (*i*, *j*). Suppose that the CPU required U = 45 units. From the static model, the optimal path is 1-2-4-5, and not 1-2-3-5 because the standard normal associated with path 1-2-4-5 is $z_1 = (60 - 45/\sqrt{73} = 1.76)$, while that associated with 1-2-3-5 is $z_2 = (50 - 45/\sqrt{25} = 1.00)$. This implies that path 1-2-4-5 must be traversed irrespective of the actual CPU obtained upon arriving at node 2. Instead, after reaching node 2, if it is discovered that 30 units have been obtained so far, traversing path 2-3-5 would yield a better chance of meeting the requirement of 45 units than the path 2-4-5. The z value associated with the former is $z = (30 + 25 + 5 - 45)/\sqrt{16} = 3.75$, and for the latter is $z = (30 + 35 + 5 - 45)/\sqrt{64} = 3.13$. Therefore, the chance of meeting the deadline requirement is better by following a policy which allows for varying the route based on information available at node 2.

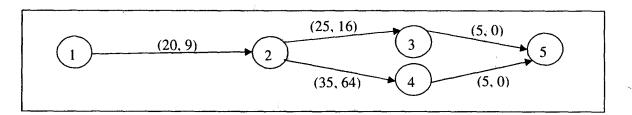


Figure 2: Static and Dynamic Paths for a Simple Graph

4. Sequential Grid Models For Multiple Jobs

We now examine the case where buyers approach the grid manager with requests for processing K jobs on the grid with K > 1. Each job k requires U_k units, carries a reward R_k if it is completed on time, and a penalty C_k otherwise. We assume that there are a sufficient number of processors on the grid, i.e. $m \gg K$. Further, each processor can process only one grid-supplied job at a time. We consider two heuristic approaches for scheduling the K jobs on the grid. Both maximize the ENR (Equation 2). The first approach is the Single-period Assignment Problem which is a direct extension of **PA-1**. Each job k is assigned to a different processor l and this assignment remains unchanged over the entire duration of T time periods. The second approach is the Multi-period Static Assignment Problem and is a direct extension of the static model (**PS-1**). Each job k is assigned to a different processors in each time period. However, like **PS-1** the schedule that is developed is considered static because it does not change based on the state achieved at a node.

4.1. Single Period Assignment for Multiple Jobs

Since this problem is a direct extension of PA-1, we will refer to it as PA-K, where K jobs have to be assigned to m different machines. As described for PA-1, let $P' \subset P$ denote the set of paths in G(N, A) consisting of only continuation arcs. Hence, |P'| = m and traversing each such path amounts to the job being processed by a single specific machine. All paths $p_l \in P'$ are node disjoint, except for the starting and ending node. Associated with each path $p_l \in P'$, the meanvariance pair (μ_l, ν_l) can be obtained as, $\mu_l = \sum_{(i,j) \in p_l} \mu_{ij}$ and $\nu_l = \sum_{(i,j) \in p_l} \nu_{ij}$. If a job k is

assigned to machine *l*, then the probability of its completion, $\mathcal{O}_{k,l} = \Pr[z \le (\mu_l - U_k)/\sqrt{\nu_l}]$, can be determined using the normal distribution. Accordingly, the ENR obtained from assigning job *k* to machine *l* can be determined as, $ENR_{kl} = (R_k + C_k) \mathcal{O}_{kl} - C_k$ for each k = 1,..K and l = *1,...,m.* Since m >> K, additional (m-K) dummy jobs are created whose ENR is 0 when assigned to any machine *l*. **PA-K** can be solved as the classical single assignment problem where *m* jobs are assigned to *m* processors so that the total ENR is maximized.

4.2. Multi-period Static Assignment Problem with Multiple Jobs

While **PA-K** can be solved efficiently, the quality of the solution obtained may not be good as it does not take advantage of sequential grid computing. We now consider the assignment of K jobs to K of the m available machines while allowing the assignment to vary over the Tperiods. However, the assignments over the T periods are determined a priori and hence static. Relating this problem to the graph in

Figure, each job k traverses the acyclic network from node l to node n. Such a traversal amounts to assigning job k to different processors over T periods. Since each processor can process at most one grid-supplied job in each time period, the K paths are node disjoint except for node l and node n. The problem then is to determine K node disjoint paths, one for each job, so that the total ENR is maximized. This problem is a direct extension of **PS-1** to K jobs and therefore referred to as **PS-K**.

4.2.1 Computational Complexity of PS-K

It can be shown that Problem **PS-K** is NP-Hard in the strong sense. The decision version of **PS-K** is: Does there exist m node disjoint paths in the acyclic graph G(N, A) such that the total ENR is at least W? We show in the online appendix to this paper that the decision version of **PS-K** is NP-Complete by reducing the Satisfiability problem (SAT) to an instance of the decision version of **PS-K**. The theorem is stated here without proof.

THEOREM 1: The decision version of **PS-K** for $K \ge 2$ is NP-Complete (proof in online appendix).

4.2.2 An Efficient Heuristic for PS-K

Since **PS-K** is shown to be NP-Hard, it is reasonable to explore fast heuristics that derive good workable schedules. In the next section, we empirically explore the following simple heuristic. The K jobs are sorted in decreasing order of $(R_k + C_k)$, the sum of the reward and penalty. It is assumed that this ordering is consistent with the ordering by U_k ; that is, jobs with greater computational requirements carry a greater price and penalty. The heuristic involves solving K number of **PS-1** in sequence. The first **PS-1** problem solved uses the original parameters (μ_{ij}, v_{ij}) , for each $(i, j) \in A$. As a result, a static path is obtained where each intermediate node corresponds to a machine assignment. After determining the ENR associated with the first job, the machines used are removed from consideration for subsequent jobs. This process is repeated K times, after which we have schedules for all K jobs.

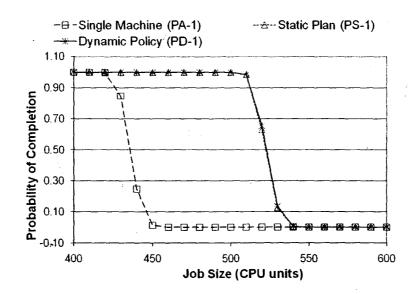
5. Computational Results for Single Job Models

To evaluate the performance of the static and dynamic models for single job assignment, we coded the two models, **PS-1** and **PD-1**, using C++ and ran several thousand instances using randomly generated input data. The purpose of our computational experiments was twofold: (a) to understand the factors that affect the benefits from sequential grid computing by comparing the completion probabilities provided by the static and dynamic models (**PS-1** and **PD-1**) with that obtained by performing the job on the same machine (**PA-1**), and (b) to understand the factors that affect the difference in completion probabilities obtained by the static versus dynamic models. While the first analysis determines the conditions when sequential grid computing provides the greatest benefits, the second analysis explores whether the benefits from the dynamic model outweigh its additional complexity.

We focus on the impact of three characteristics of the sequential grid computing environment on completion probabilities—(1) the job size (using the CPU units required as a representative metric), (2) the grid resources available (using the number of processors available to the grid manager as a representative metric), and (3) the heterogeneity of available grid resources (using the variance of CPU units available at each processor as a representative metric). These three factors capture the major differences in grid environments that are likely to affect the benefits from sequential grid computing.

5.1. Parameters for Problem Instances

The results excerpted for presentation are based on a subset of 3,100 instances with varying job sizes and estimates of the mean and variance of CPU units available at each processor in each time period. As a benchmark for the static and dynamic model, we also estimated the probability of job completion for each of the 3,100 instances assuming that the job was assigned to the single best processor for all time periods (**PA-1**). **PA-1** estimates the best case completion probability without sequential grid computing. The mean CPU units available at processor in each time period were randomly selected from a uniform distribution ([95, 105] units). The corresponding variance was also selected from a uniform distribution ([5, 10] units). Transfer cost was fixed at 1 CPU unit to evaluate situations where transfer costs are low, since high transfer costs will simply impede sequential grid computing. To simulate peak loads of machines, during one-third of randomly chosen time periods, the available CPU units were reduced to 20% of the maximum capacity. The metric of CPU units is intended to be an abstract relative measure of resources required to resources available rather than a specific absolute measure; the models can also be applied to specific resources (e.g. CPU, memory, or storage). Interestingly, a grid cf 15 personal computers was used to run the computational experiments.





5.2. Model Performance and Job Size

First, we investigated the effects of the job size on the relative performance of **PS-1** and **PD-1**. We used the CPU requirements of the submitted job as the focal metric. The grid was comprised of 100 machines operating over 5 time periods. Figure 3 shows that the improvement over **PA-1** is most pronounced within a range in the middle section of the figure, with a 100% maximum improvement in probability of completion. The intuition behind these results is straightforward. For small jobs where the probability of completion is nearly 1, there is little benefit in routing the job through multiple processors since even a single processor provides good solutions. Conversely, when the job size is so high that even the static and dynamic models yield low probabilities of completion, there is once again little benefit from multiple processors. Within these extremes, sequential grid computing provides significant improvement over the single machine best case. While these general results hold for any variation in parameters of the peak period, the benefits of the sequential grid computing models are more pronounced as either (a) the length of the peak period increases, or (b) the resource availability during the peak period is reduced. Little performance difference is seen between the static plan and dynamic policy.

5.3. Model Performance and Resources Available

Next, we investigated the impact of the resources available to the grid manager on the performance of the two models (**PS-1** and **PD-1**) and the benefits from sequential grid computing. We used the number of processors on the grid as the focal metric. The job required 430 CPU units and the grid operated over 5 time periods. Based on these parameters, the results depicted in Figure 4 show the improvement in probability of completion relative to **PA-1**, the best single machine case.

As the number of processors available increases, under the sequential grid models (both the static plan and dynamic policy) the completion probability increases dramatically at the initial stages (Figure 4), while the improvement flattens out as the completion probability reaches close to 1. On the other hand, the completion probability in the single processor case exhibits slower

stepwise improvement as the number of available processors increases. The identity of the best processor changes infrequently as processors are added in the single processor case. For example, in our reported result, the sixth machine added has a large capacity and dramatically increases the completion probability. This machine is selected in future samples because no subsequent machines match its capacity until the 32nd machine is added. The single processor case is not able to achieve better than a 50% probability of completion. In contrast, with the static and dynamic models, each new processor added to the grid provides incrementally more flexibility to the grid manager and quickly increases the probability of job completion to 1. The improvement is highest at smaller grid sizes and then diminishes, but still remains substantial throughout the experiments. Again, little performance difference is seen between the static plan and dynamic policy.

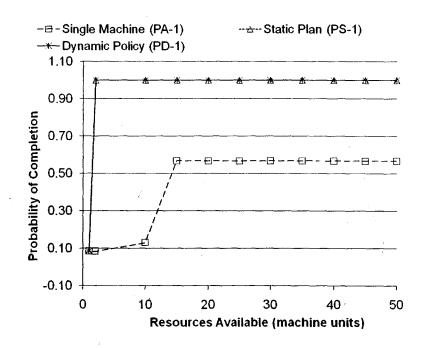


Figure 4: Performance and Resources

5.4. Model Performance and Resources Heterogeneity

We investigated the effects of the resources heterogeneity on completion probability. In this experiment, we used the variance of CPU units available at each processor in each time period as the focal metric. The grid was composed of 100 machines operating over 5 time periods. The variance of CPU units available in each period for each processor was randomly generated from an uniform distribution ([1, V] units) where V is the value shown on the x-axis of Figures 5, 6 and 7. This experiment explored three demand scenarios—low (425 CPU units required, Figure 5), medium (475 CPU units required, Figure 6) and high (525 CPU units required, Figure 7).

For the results shown in Figure 5, a small enough job demand was selected such that it was likely that a single machine had mean CPU units available to complete the job. Thus, with low variance in CPU units available, the probability of job completion in the single machine best case is high. The probability of completion diminishes in the single machine case as the variance in CPU units increases. However, the sequential grid computing models are robust to the increase in variance since the grid manager is able to work around potential problems.

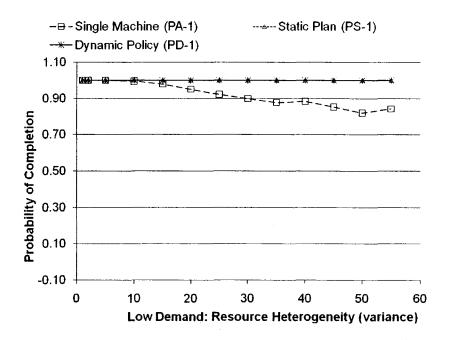


Figure 5: Performance and Heterogeneity with Low Demand

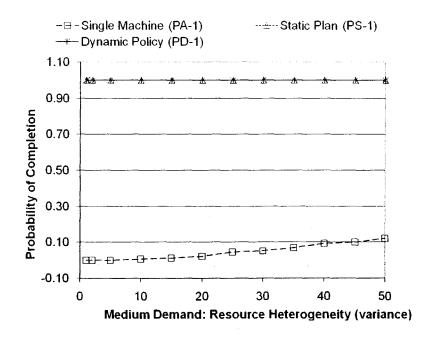


Figure 6: Performance and Heterogeneity with Medium Demand

For the results shown in Figure 6, a medium sized job demand was selected such that it was unlikely that a single machine had mean CPU units available to complete the job, but that there was still a relatively high availability of processing power on the grid compared to the job size. The medium job size is independent of resource heterogeneity. The single processor case is unlikely to complete the job; the sequential grid models are almost guaranteed to finish. Again, there is minimal difference between the static plan and dynamic policy.

For the results shown in Figure 7, a high demand job size was selected such that it was unlikely that a single machine had mean CPU units available to complete the job and that there was a relatively low availability of processing power on the grid compared to the job size. Single machine assignment is unlikely to complete the job with any variation in resource heterogeneity; however, the sequential grid models begin with a low probability of completion but rapidly increase as the heterogeneity increases. The sequential models achieve 50% or more probability of completion at higher levels of variance in machine availability. In this scenario, again, there is clear value to sequential grid computing as the sequential models route the job intelligently through the grid. Interestingly, the dynamic policy shows a slight increase in performance; we explore this difference further in the next section.

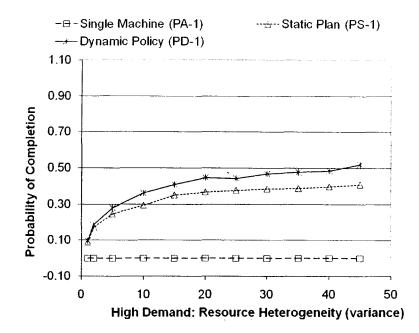


Figure 7: Performance and Heterogeneity with High Demand

5.5. Comparison of a Dynamic Policy versus a Static Plan

The computational experiments show definite evidence of performance benefits from using the sequential grid models. However, in the majority of cases, there were few differences found between the static plan and the dynamic policy. The dynamic policy subsumes the static plan; therefore, it is possible to use the dynamic policy alone. Unfortunately, the dynamic policy requires significantly more computational time and routing overhead.

To provide evidence of the contrast in computational requirements, we investigated the effects of the instance size on the calculation run times of the static (**PS-1**) and dynamic (**PD-1**) models. With a similar setup as previous experiments, this trial used 5 processing periods to complete a 500 CPU unit job. The results are shown in Figure 8. As expected, **PS-1** requires little processing time compared to **PD-1**. Further, as the problem size increases, the processing

time for the dynamic model increases significantly, while the corresponding processing times for the static model remains at a relatively constant low level. For reference, the run times reported were found using a 2.13 GHz Pentium processor with 2.0 GB of memory.

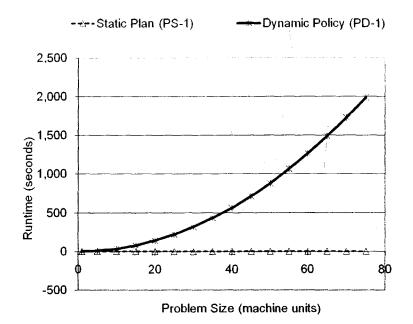


Figure 8: Runtime for the Static and Dynamic Models

Therefore, if sequential grid models are used, when should a grid manager select a dynamic policy over a static plan? We investigated thousands of problem instances with varying parameters and discovered two situations when the dynamic policy can be advantageous over the static plan—when the job is behind schedule and when this deviation occurs during the early stages of the job. The experiments described below have a similar setup as prior experiments with a grid of 50 machines available over 10 time periods for a job requiring 1040 CPU units. We compare the probability of completion from the dynamic policy over the static plan.

5.6. Comparative Performance by Time until Deadline

First, we examine the relative performance of the dynamic policy versus the static plan as the deadline for completion approaches and the job is behind or ahead of schedule. At any time

period t, let u_t be the cumulative amount of CPU time obtained by the job thus far. We quantify the deviation of the job from plan through the variable Z_t , defined as the difference between the expected value of the remaining available CPU times on the static path (reduced by any

applicable transfer costs), $\sum_{k=t+1}^{T-1} (c_{i,k} - f_{k,k+1})$, and the amount of processing required to

complete the job, $U - u_t$, divided by the square root of the variance in the remaining available

processing, $\sum_{k=t+1}^{T-1} v_{i,k}$. Thus, positive values of Z_t represent a job ahead of schedule, and

negative values of Z_t represent a job behind schedule. For the static plan, we first determine the overall static schedule and we calculate the probability of completion assuming that the job remains on the original static schedule, irrespective of the value of u_t (and hence Z_t). For the dynamic plan, we use the value of u_t to determine the new optimal path from the stored dynamic policy for that node.

Figure 9 depicts the increase in probability of completion from using the dynamic policy over the static plan for deviations that occur at different time periods. In the figure, we use the specific Z_t value shown to calculate u_t and the corresponding completion probabilities from the static and dynamic models. For jobs that are significantly behind schedule ($Z_t << 0$), there is some increase in probability of completion by using the dynamic policy when the deviations occur during early periods, but as the deadline approaches, there is little chance of recovery for either the dynamic policy or static plan. Alternatively, for jobs that are significantly ahead of schedule, the dynamic policy provides little increase in probability of completion since both models are likely to complete successfully. Thus, for jobs that are behind schedule, the dynamic policy preserves more options for completing jobs until much later in the processing schedule.

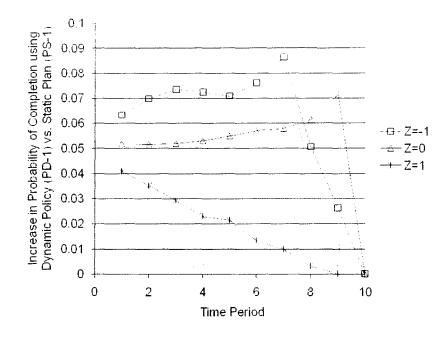


Figure 9: Comparison of Dynamic versus Static by the Time until Deadline

5.7. Comparative Performance by Job Status

Alternatively, we can view the results from the perspective of the relative performance of the dynamic policy versus the static plan by the job status. Figure 10 depicts the increase in probability of completion from using the dynamic policy over the static plan for a range of job states (Z_t values). The data is generated in exactly the same way as in Figure 9. However, in Figure 10, each line in the figure represents the time period in the processing schedule where the deviation occurs. When the deviation occurs early (period 1), the dynamic model provides improvements even when the job is significantly behind schedule ($Z_t << 0$). When the deviation occurs during later periods, the dynamic model shows improvements only when the deviation is small (Z_t is close to 0). Overall, the value of the dynamic program is highest when the deviations occur early in the processing schedule.

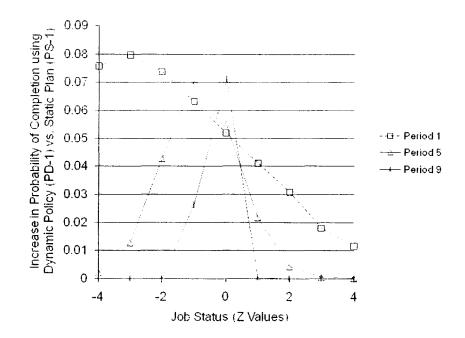


Figure 10: Comparison of Dynamic versus Static by Job Status

6. Model Performance with Multiple Jobs

We now consider the efficacy of the static model when multiple jobs are scheduled. We use the number of jobs available as the focal metric, keeping the grid size constant. Because we do not evaluate the dynamic alternative, we can consider larger grid sizes. For the experiment reported, the grid contains 100 machines evaluated across 10 time periods. Jobs generated required an average of 1040 CPU units. Expected revenue for each job was set at US\$ 2 per CPU unit requested and the penalty was allowed to vary uniformly from \$100 to \$500. Transfer costs were kept constant at one CPU unit for any change of machine. As mentioned previously, the optimal scheduling of multiple jobs (**PS-K**) is itself a difficult problem. For this experiment a greedy heuristic was used where jobs were scheduled on the grid sequentially based on a descending order of potential revenue. This was compared to **PA-K**, i.e., where each of the K jobs was assigned to one of K (K \leq m) machines. The result is depicted in Figure 11.

At very low number of requested jobs, the differences in expected net reward of the static plan relative to the same machine assignment are fairly small. Relatively quickly, however, the static plan is able to take advantage of grid resources to provide increased positive ENR. Since negative ENR jobs would not be accepted, ENR increases with the number of jobs submitted. However, Figure 12 depicts the ENR per job and illustrates the consistent superiority of the static plan over single machine assignment. The static plan allows the grid manager to accept many jobs that could not be accepted due to negative ENR in the single machine assignment case.

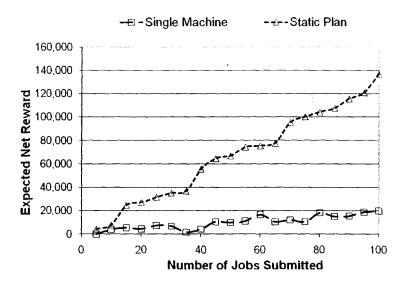


Figure 11: Expected Net Reward for multiple jobs

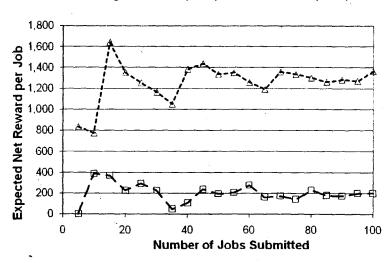


Figure 12: Expected Net Reward per Job for multiple jobs

7. Discussion of Computational Results

The computational results highlight several interesting observations about the sequential grid computing environment.

Improvements over the single processor best case: For small jobs with relatively low CPU requirements, the single machine case provides a high completion probability and the improvements that result from the sequential grid models (both static and dynamic) are low. Likewise, for large jobs with low completion probability, the sequential grid models provide little improvement because they too cannot complete the job. Between these two extremes the static and dynamic models provide significant benefits. Experiments indicate that when the single processor best case provides low probabilities of completion (around 20%), sequential grid models provide the greatest benefits, increasing the completion probability to around 70%.

Increasing resources: As resources are added to a sequential grid, completion probability increases dramatically but reaches saturation quickly. Unlike the parallel grid environment, sequential grid models use only one processor in each period. Thus, additional resources initially increase the options available to the grid manager, but the benefits are muted as resources increase further. In the single processor best case, the improvement in probability of completion is stepwise and idiosyncratic. An interesting implication is that, in sequential grid computing, the grid size can be kept fairly small to obtain most of the benefits without significantly increasing the complexity for the grid manager.

Impact of heterogeneity in grid resources: As uncertainty regarding the idle capacity at each processor in each time period increases, the benefits of the sequential grid over the single processor case increases. At low levels of demand relative to the capacity of a single machine, the increase is marginal. At medium demand levels, the sequential models allow for job completion irrespective of the resource heterogeneity. At high levels of demand, both the single processor and sequential grid models can benefit from increased variability; however, the sequential models consistently outperform the single processor case.

Difference between dynamic and static models: While the dynamic model always provides superior solutions to the static model by design, extensive experiments indicate that the difference is small. At the same time, the dynamic model is computationally intensive, requires large overhead information, and dramatically longer run times. However, when a job is behind schedule especially during the early stages, the dynamic policy has greater ability to recover. The static model is computationally efficient, easy to implement and provides good solutions.

Handling of multiple jobs: The sequential grid models prove robust in multiple job scenarios. The limits of single machine assignment are quickly reached while sequential grid models continue to extract additional value with each additional job considered. Further, the average per job expected net reward is stable and consistently higher than single machine assignment.

8. Conclusions

In this paper, we defined a grid computing model (termed sequential grid computing) that has significant advantages in processing large jobs. In sequential grid computing, a computationally intensive job is routed through several processors towards completion, but is assigned to one processor during each time period. We also defined two models (static and dynamic) that solve the routing problem associated with sequential grid computing—that is, determining the processor to which the job is assigned for each time period. The static model is computationally efficient, easy to implement and provides good solutions under a variety of conditions, while the dynamic model is computationally intensive and requires more overhead information to be transmitted with the job. Our computational experiments provide evidence that the sequential grid computing models have significant benefit when compared to the single processor best case.

The research can be extended in several ways. First, while we have shown the benefits of sequential grid computing and provided a proof-of-concept, the software architecture and protocols required to implement the environment are a significant future research issue. Second, we have assumed fixed time buckets in both the static and dynamic models. Determining the optimal size of the scheduling time interval is a difficult research problem and will depend on the

modularity of the application, the transfer cost, and the size of the state information that must be transmitted with the job. Third, the procedures and protocols required to implement the models in a peer-to-peer environment (without a centralized grid manager) is also a future research issue and of particular relevance in the Internet environment. Fourth, we have assumed independence of available processing times at each processor, an assumption that may not be realistic if processor failures or non-grid jobs are related. Fifth, the amount of CPU time required by a job may be difficult to determine and can be treated as a random variable in the models. Finally, models that combine parallel and sequential grid computing will enable the benefits of both grid computing paradigms.

References

- Allahverdi, A., and Mittenthal, J. "Scheduling on a Two-machine Flowshop Subject to Random Breakdowns with a Makespan Objective Function," *European Journal of Operational Research* (81:2) 1995, pp 376-387.
- Andersen, N.T., and Dobric, V. "The Central Limit Theorem for Stochastic Processes," *The* Annals of Probability (15:1) 1987, pp 164-177.
- Baker, K.R., and Scudder, G.D. "Sequencing with Earliness and Tardiness Penalties: A Review," *Operations Research* (38:1) 1990, p 22.
- Balut, S.J. "Scheduling to Minimize the Number of Late Jobs When Set-Up and Processing Times are Uncertain," *Management Science* (19:11) 1973, pp 1283-1288.
- Bapna, R., Das, S., Garfinkel, R., and Stallaert, J. "A Continuous Auction Model for Stochastic Grid Resource Pricing and Allocation," in: Workshop of Information Technology and Systems, Milwaukee, WI, 2006, pp. 1-6.
- Bapna, R., Das, S., Garfinkel, R., and Stallaert, J. "A Market Design for Grid Computing," INFORMS Journal on Computing (20:1) 2008, pp 100-111.
- Berten, V., Goossens, J., and Jeannot, E. "On the Distribution of Sequential Jobs in Random Brokering for Heterogeneous Computional Grids," *IEEE Transactions of Parallel and Distributed Systems* (17:2) 2006, pp 113-124.
- Bhargava, H.K., and Sundaresan, S. "Computing as Utility: Managing Availability, Commitment, and Pricing Through Contingent Bid Auctions," *Journal of Management Information Systems* (21:2) 2004, pp 201-227.
- Boeres, C., and Rebello, V.E.F. "EasyGrid: towards a framework for the automatic Grid enabling of legacy MPI applications," *Concurrency and Computation: Practice & Experience* (16:5) 2004, pp 425-432.

- Buyya, R., Abramson, D., Giddy, J., and Stockinger, H. "Economic Models for Resource Management and Scheduling in Grid Computing," *Concurrency and Computation: Practice & Experience* (14) 2002, pp 1507-1542.
- Cai, X., and Zhou, S. "Stochastic scheduling on parallel machines subject to random breakdowns to minimize expected costs for earliness and tardy jobs," *Operations Research* (47:3) 1999, pp 422-437.
- Chang, K., Dasari, A., Madduri, H., Mendoza, A., and Mims, J. "Design of an enablement process for on demand applications," *IBM Systems Journal* (43:1) 2004, pp 190-203.
- Deonier, R.C., Tavare, S., and Waterman, M.S. Computational Genome Analysis: An Introduction Springer Verlag, New York, 2005.
- Donald, J., and Martonosi, M. "An Efficient, Practical Parallelization Methodology for Multicore Architecture Simulation," *IEEE Computer Architecture Letters* (5:2) 2006, pp 14-17.
- Eilam, T., Appleby, K., Breh, J., Breiter, G., Daur, H., Fakhouri, S.A., Hunt, G.D.H., Lu, T., Miller, S.D., Mummert, L.B., Pershing, J.A., and Wagner, H. "Using a utility computing framework to develop utility systems," *IBM Systems Journal* (43:1) 2004, pp 97-120.
- Ellisman, M., Brady, M., Hart, D., Lin, F.-P., Müller, M., and Smarr, L. "The Emerging Role of Biogrids," *Communications of the ACM* (47:11) 2004, pp 52-57.
- Hansen, C., and Johnson, C. "Graphics Applications for Grid Computing," *IEEE Computer Graphics and Applications* (23:2) 2003, pp 20-21.
- Henig, M.I. "Risk Criteria in a Stochastic Knapsack Problem," Operations Research (38:5), Sep/Oct 1990 1990, pp 820-825.
- Herbon, A., Khmelnitsky, E., and Ben-Gal, I. "Using a pseudo-stochastic approach for multipleparts scheduling on an unreliable machine," *IIE Transactions* (37:3) 2005, pp 189-199.
- Joseph, J., Ernest, M., and Fellenstein, C. "Evolution of grid computing architecture and grid adoption models," *IBM Systems Journal* (43:4) 2004, pp 624-645.
- Kaya, K., and Aykanat, C. "Iterative-Improvement-Based Heuristics for Adaptive Scheduling of Tasks Sharing Files on Heterogeneous Master-Slave Environments," *IEEE Transactions* On Parallel And Distributed Systems, (17:8) 2006, pp 883-896.
- Kise, H., and Ibaraki, T. "On Balut's Algorithm and NP-Completeness for a Chance-Constrained Scheduling Problem," *Management Science* (29:3) 1983, pp 384-388.
- Korpela, E., Worthimer, D., Anderson, D., Cobb, J., and Leboisky, M. "SETI@homemassively distributed computing for SETI," *Computing in Science and Engineering* (3:1) 2001, pp 78-83.

Krass, P. "Grid Computing," CFO-IT: Winter) 2003.

- Levitin, G., Dai, Y.-S., and Ben-Haim, H. "Reliability and Performance of Star Topology Grid Service With Precedence Constraints on Subtask Execution," *IEEE Transactions on Reliability* (55:3) 2006, pp 507-515.
- Meliksetian, D.S., Prost, J.-P., Bahl, A.S., Boutboul, I., Currier, D.P., Fibra, S., Girard, J.-Y., Kassab, K.M., Lepesant, J.-L., Malone, C., and Manesco, P. "Design and implementation of an enterprise grid," *IBM Systems Journal* (43:4) 2004, pp 646-664.

- Murthy, I., and Sarkar, S. "Stochastic Shortest Path Problems with Piecewise-Linear Concave Utility Functions," *Management Science* (44:11) 1998, pp 125-136.
- Nikolova, E., Kelner, J., Brand, M., and Mitzenmacher, M. "Stochastic Shortest Paths via Quasi-Convex Maximization," Proceedings of 2006 European Symposium of Algorithms (ESA '06), Zurich, 2006.
- Pinedo, M.L., and Ross, S.M. "Scheduling Jobs Subject to Nonhomogeneous Poisson Shocks," *Management Science* (26:12) 1980, pp 1250-1257.
- Rosenberg, A.L. "On Scheduling Mesh-Structured Computations for Internet-Based Computing," *IEEE Transactions on Computers* (53:9) 2004, pp 1176-1186.
- Shalf, J., and Bethel, E.W. "The Grid and Future Visualization System Architectures," *IEEE Computer Graphics and Applications* (23:2) 2003, pp 6-9.
- Sonmez, O. "A Novel Economic-based Scheduling Heuristic for Computational Grids," International Journal of High Performance Computing Applications (21:1) 2007, pp 21-29.
- Stockinger, H. "Grid Computing: A Critical Discussion on Business Applicability," *IEEE Distributed Systems Online* (7:6) 2006, pp 1-8.
- van der Aalst, W.M.P., and Kumar, A. "XML Based Schema Definition for Support of Interorganizational Workflow," *Information Systems Research* (14:1) 2003, pp 23-46.
- Venugopal, S., Buyya, R., and Ramamohanarao, K. "A Taxonomy of Data Grids for Distributed Data Sharing, Management, and Processing," ACM Computing Surveys (38) 2006, pp 1-53.
- Yu, J., and Buyya, R. "A Taxonomy of Workflow Management Systems for Grid Computing," Journal of Grid Computing (3) 2006, pp 171-2000.